

The new ILO Events App for the 347th Session of the Governing Body

Available on:











Download the App

You will receive an email guiding you in order to download and log in the App.

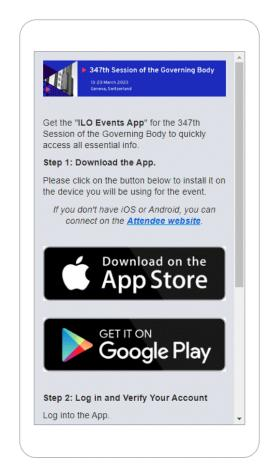
Step 1: Download the App.

Please click on the button below to install it on the device you will be using for the event.

If you don't have iOS or Android, you can connect on the <u>Attendee</u> <u>website</u>









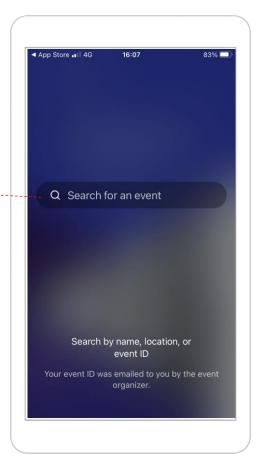
Log in the App

Step 2: Log into the App

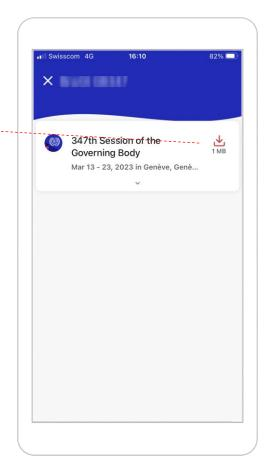
After starting the application on your device, enter exactly the event ID below in the field "Search for an event":

BrwGt GB347

This event ID is case sensitive and with 1 space between the two codes.



Download the event

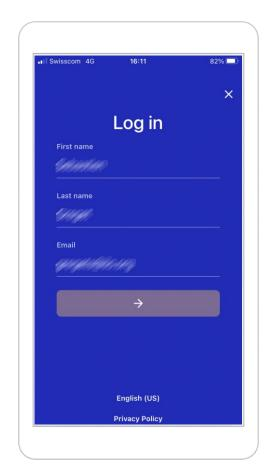




Log in the App

Step 3: Verify Your Account

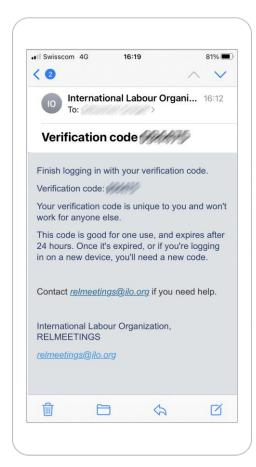
Enter your first name, last name and email and click on the arrow.



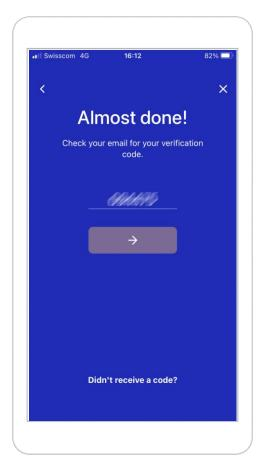


Verify your code

A email with a verification code will be sent to your email address.



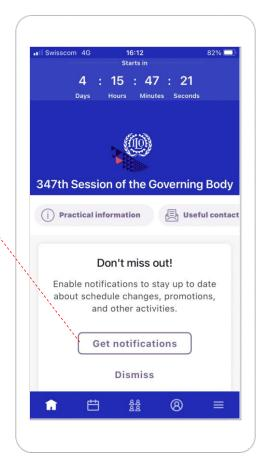
Enter the verification code and click on the arrow to finish setting up your device and account.





Notifications

• Please click on «Get notifications»





Home page

You are ready to use the ILO Events App

